

□ As of 0:00, 1 November 2020, the total number of confirmed cases is 26,635 (including 3,778 imported cases), of which 24,357 cases have been discharged from isolation. There are 101 new local cases, 23 new imported cases, and 2 new death.

	Total -		City									
		Seoul	Busan	Daegu	Incheon	Gwangju	Daejeon	Ulsan	Sejong			
New	101	45	0	2	0	0	0	0	0			
Cumulative	22,857	5,600	534	7,086	938	448	406	120	64			
					Province							
	Gyeonggi	Gangwon	Chung- buk	Chung- nam	Jeon- buk	Jeon- nam	Gyeong- buk	Gyeong- nam	Jeju			
New	36	3	1	9	0	3	0	2	0			
Cumulative	4,733	252	146	478	119	143	1,517	234	39			

Local transmission cases, as of 0:00, 1 November (cumulative since 3 January 2020)

Imported cases, as of 0:00, 1 November (cumulative since 3 January 2020)

		-	-		-	•					
				Region	/Country		Where of	confirmed	Natio	nality	
	Total	China	Asia ex-China	Europe	America	Africa	Oceania	Point of Entry	Community	Korean	Other
New	23	0	19	3	1	0	0	14	9	11	12
Total	3,778	26 (0.7%)	1,909 (50.6%)	670 (17.7%)	1,055 (27.9%)	103 (2.7%)	15 (0.4%)	1,780 (47.1%)	1,998 (52.9%)	2,127 (56.3%)	1,651 (43.7%)

※ Asia excluding China: Nepal 4, Bangladesh 1, India 6, Indonesia 1, Russia 5, UAE 2 / Europe: France 1, Poland 1, Belarus 1 / America: US 1

Case	status,	as	of	0:00,	1	November	(cumulative	since	3	January	2020)
------	---------	----	----	-------	---	----------	-------------	-------	---	---------	-------

	Discharged from isolation	Under isolation	Severe/critical cases	Deceased
As of 0:00 31 October (Sat)	24,311	1,736	54	464
As of 0:00 1 November (Sun)	24,357	1,812	51	466
Difference	(+)46	(+)76	(-)3	(+)2

* Based on case data reported to the KDCA

** Severe/Critical: patients treated with high flow oxygen therapy, mechanical ventilator, ECMO (Extracorporeal Membrane Oxygenation), CRRT (Continuous Renal Replacement Therapy)

X Figures subject to correction based on findings from epidemiological investigations

Overall case and test status, as of 0:00, 1 November (cumulative since 3 January 2020)

Period			Tested positiv	Tocting in	Tested negative			
(since 3 Jan)	Total	Confirmed	Discharged from isolation	Under isolation	Deceased		(PCR)	
As of 0:00 31 October (Sat)	2,624,492	26,511	24,311	1,736	464	25,678	2,572,303	
As of 0:00 1 November (Sun)	2,630,630	26,635	24,357	1,812	466	24,838	2,579,157	
Difference	+6,138	+124	+46	+76	+2	-840	+6,854	

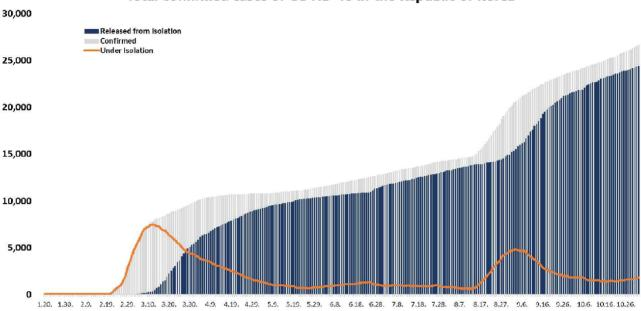
* Based on case data reported to the KDCA

** Testing in progress includes number of completed tests with negative results that are being recorded with delays

* Figures subject to correction based on findings from epidemiological investigations



1 November 2020



Total confirmed cases of COVID-19 in the Republic of Korea

Regional distribution of cases, as of 0:00, 1 November (cumulative since 3 January 2020)

	New	cases	-	(0()	Incidence rate*
Region	Local	Imported	Total cases	(%)	(per 100,000)
Seoul	45	0	6,056	(22.74)	62.22
Busan	0	0	592	(2.22)	17.35
Daegu	2	0	7,176	(26.94)	294.52
Incheon	0	4	1,049	(3.94)	35.49
Gwangju	0	3	514	(1.93)	35.29
Daejeon	0	0	442	(1.66)	29.98
Ulsan	0	0	163	(0.61)	14.21
Sejong	0	0	82	(0.31)	23.95
Gyeonggi	36	2	5,441	(20.43)	41.06
Gangwon	3	0	282	(1.06)	18.31
Chungbuk	1	0	190	(0.71)	11.88
Chungnam	9	0	550	(2.06)	25.91
Jeonbuk	0	0	166	(0.62)	9.13
Jeonnam	3	0	188	(0.71)	10.08
Gyeongbuk	0	0	1,587	(5.96)	59.61
Gyeongnam	2	0	318	(1.19)	9.46
Jeju	0	0	59	(0.22)	8.80
Border Screening	0	14	1,780	(6.68)	-
Total	101	23	26,635	(100)	51.37

* Total (cumulative) number of cases reported since January 2020 of region / Population of region (based on resident registration data of the Ministry of the Interior as of January 2020)

* Incidence rate based on the number of confirmed cases with the address of the reporting institution



1 November 2020

Major local clusters as of 12:00 today (1 November 2020)											
Cluster	Location	New cases	Total cases								
Jongro-gu Highschool	Seoul		16								
Nursing Home in Dongdaemun-gu	Seoul	2	10								
A hospital in Songpa-gu	Seoul	6	15								
Lucky Sauna in Gangnam	Seoul	3	36								
Bundang Middle School	Gyeonggi Province	12	25								
Yeoju-si Disabled Welfare Center	Gyeonggi Province	3	41								
Haengbokhae Nursing Home	Gyeonggi Province	2	76								
Gunpo-si Medical Facility/Anyang-si Nursing Home	Gyeonggi/Anyang Province	9	57								
Daegu Yesu-joongshim Church	Daegu	5	27								
Changwon-si family gathering	Gyeongnam Province	2	16								

Major local clusters as of 12:00 today (1 November 2020)

* The specific figures may differ from the daily reported statistics or figures disclosed by local municipalities due to factors such as report timing and differences in the time period considered



1 November 2020

	AGE DISTRIBUTION OF SEVERE/CRITICAL CASES													
	10.19 10.20 10.21 10.22 10.23 10.24 10.25 10.26 10.27 10.28 10.29 10.30 10.31 11.1													
Total	78	71	70	62	62	60	53	53	52	52	53	51	54	51

	Severe/Critical		(%)
Total		51	(100.0)
80 and above		13	(25.5)
70-79		20	(39.2)
60-69		12	(23.5)
50-59		4	(7.8)
40-49		2	(3.9)
30-39		0	(0.0)
20-29		0	(0.0)
10-19		0	(0.0)
0-9		0	(0.0)

* Severe/Critical: patients treated with high flow oxygen therapy, mechanical ventilator, ECMO (Extracorporeal Membrane Oxygenation), CRRT (Continuous Renal Replacement Therapy)

* ICU treatment is decided based on the need for intensive care based on factors such as clinical condition and presence of any underlying medical condition and may differ from severe and critical case classification criteria. The number of severe/critical cases may not match the number of patients in ICU.



1 November 2020

		New cases	(%)	Total cases	(%)	Incidence rate* (per 100,000)
Total		124	(100)	26,635	(100)	51.37
Sex	Male	60	(48.39)	12,412	(46.60)	47.99
Sex	Female	64	(51.61)	14,223	(53.40)	54.74
	80 or above	3	(2.42)	1,153	(4.33)	60.71
	70-79	6	(4.84)	2,122	(7.97)	58.83
	60-69	15	(12.10)	4,224	(15.86)	66.58
	50-59	13	(10.48)	4,884	(18.34)	56.35
Age	40-49	25	(20.16)	3,588	(13.47)	42.77
	30-39	19	(15.32)	3,304	(12.40)	46.90
	20-29	24	(19.35)	5,192	(19.49)	76.28
	10-19	14	(11.29)	1,471	(5.52)	29.77
	0-9	0	(0.00)	697	(2.62)	16.80

Confirmed cases by gender and age group

* Total (cumulative) number of cases reported since January 2020 by sex and age / Population by sex and age (based on resident registration data of the Ministry of the Interior as of January 2020)

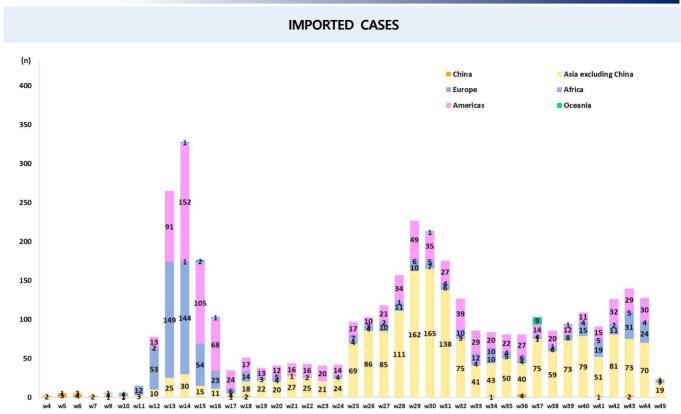
		Deaths by	gender a	nd age group		
		New deaths	(%)	Total deaths	(%)	Case fatality rate (%)
Total		2	(100)	466	(100)	1.75
Sex	Male	1	(50.00)	249	(53.43)	2.01
Sex	Female	1	(50.00)	217	(46.57)	1.53
	80 or above	2	(100.00)	234	(50.21)	20.29
	70-79	0	(0.00)	152	(32.62)	7.16
	60-69	0	(0.00)	53	(11.37)	1.25
	50-59	0	(0.00)	21	(4.51)	0.43
Age	40-49	0	(0.00)	4	(0.86)	0.11
	30-39	0	(0.00)	2	(0.43)	0.06
	20-29	0	(0.00)	0	(0.00)	0.00
	10-19	0	(0.00)	0	(0.00)	0.00
	0-9	0	(0.00)	0	(0.00)	0.00

Deaths by gender and age group

* Case fatality rate (CFR) = Number of deaths / Number of confirmed cases x 100

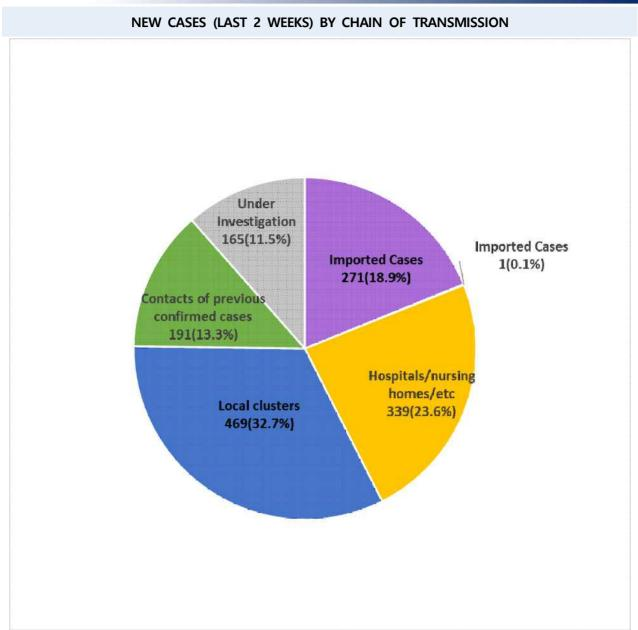


1 November 2020





1 November 2020





1 November 2020

REGIONAL DISTRIBUTION AND EPIDEMIOLOGICAL LINKS OF CONFIRMED CASES

Region	Total	Imported cases	Sub- total	Shin- cheonji cluster		Imported related	Other*	Under investigation	New cases	Other major clusters
Seoul	6,056	456	3,332	8	3,250	74	1,183	1,085	45	Past large clusters: • Sarang Jeil Church (1,172)
Busan	592	58	423	12	356	55	54	57	0	Aug 15 Seoul rallies (647) Nightelubs (276)
Daegu	7,176	90	5,400	4,512	884	4	934	752	2	 Nightclubs (276) Woori Jeil Church (221)
Incheon	1,049	111	688	2	678	8	134	116	4	 Richway (209) Guro-gu call center (170)
Gwangju	514	66	383	9	368	6	34	31	3	Coupang fulfillment center (152)
Daejeon	442	36	270	2	268	0	86	50	0	 Gwangju door-to-door sales (149)
Ulsan	163	43	84	16	64	4	21	15	0	 Newly planted churches group (118)
Sejong	82	18	50	1	48	1	10	4	0	Recent clusters: • SRC Rehabilitation
Gyeonggi	5,441	708	3,220	29	3,125	66	831	682	38	Hospital • Haengbokhae Nursing Home
Gangwon	282	30	189	17	171	1	35	28	3	 Care facilities in Gunpo-si
Chung- buk	190	44	91	6	78	7	30	25	1	 Proverbs Medical Devices Family in Guro-gu
Chung- nam	550	72	332	0	331	1	86	60	9	• Welfare facility for the disabled in Yeoju-si
Jeonbuk	166	47	75	1	74	0	27	17	0	Alumni golf groupMaster Plus HospitalChuseok family
Jeonnam	188	45	104	1	101	2	27	12	3	Gathering in DaejeonSocial gathering in
Gyeong- buk	1,587	70	1,176	565	611	0	200	141	0	Gangnam/Seocho • Social gathering in
Gyeong- nam	318	84	191	32	156	3	20	23	2	Cheonan • Textile company in Yangju-si
Jeju	59	20	14	0	13	1	19	6	0	Sammosporex 2Family gathering in
Ports of Entry	1,780	1,780	0	0	0	0	0	0	14	Changwon • Incheon International Airport Cargo Terminal
Total	26,635 (%)	3,778 (14.2)	16,022 (60.2)	5,213 (19.6)	10,576 (39.7)	233 (0.9)	3,731 (14.0)	3,104 (11.7)	124	

* Includes contacts of confirmed cases X The interim classification is based on the reporting location, which may change depending on further epidemiological investigation.