1 December 2020

Local transmission cases as of 0:00 today (cumulative since 3 January 2020)

					, ,					
	Total	City								
	iotai	Seoul	Busan	Daegu	Incheon	Gwangju	Daejeon	Ulsan	Sejong	
New	420	153	31	11	16	22	10	2	2	
Cumulative	30,071	8,425	769	7,143	1,292	639	466	148	82	
					Province					
	Gyeonggi	Gangwon	Chung- buk	Chung- nam	Jeon- buk	Jeon- nam	Gyeong- buk	Gyeong- nam	Jeju	
New	86	9	31	16	9	2	10	10	0	
Cumulative	6,476	623	301	826	286	374	1,628	536	57	

	Imported cases, as of 0:00 today (cumulative since 3 January 2020)										
	Region/Country							Where	confirmed	Nationality	
	Total	China	Asia ex-China	Europe	America	Africa	Oceania	Point of Entry	Community	Korean	Other
New	31	0	6	5	19	1	0	14	17	15	16
Total	4,581	30	2,211	832	1,353	137	18	2,144	2,437	2,495	2,086
		(0.7%)	(48.2%)	(18.2%)	(29.5%)	(3.0%)	(0.4%)	(46.8%)	(53.2%)	(54.5%)	(45.5%)

^{*} Asia excluding China: Bangladesh 1, Nepal 1, Indonesia 1, Russia 2, Japan 1, Europe : Poland 1, Germany 1, Switzerland 2, Spain 1, America: US 17, Canada 1, Colombia 1, Africa: DR Congo 1

Case status, as of 0:00 today (cumulative since 3 January 2020)

	Discharged from isolation	Under isolation	Severe/critical cases	Deceased
As of 0:00 30 November (Mon)	27,625	6,050	76	526
As of 0:00 1 December (Tue)	27,885	6,241	97	526
Difference	(+)260	(+)191	(+)21	0

^{*} Based on case data reported to the KDCA

^{**} Severe/Critical: patients treated with high flow oxygen therapy, mechanical ventilator, ECMO (Extracorporeal Membrane Oxygenation), CRRT (Continuous Renal Replacement Therapy)

^{*} Figures subject to correction based on findings from epidemiological investigations



1 December 2020

Recent major local clusters as of 12:00 today

Location	Cluster	New cases	Total cases
Seoul Guro-gu	High school	7	8
Seoul Nowon-gu	Gym facility	5	15
Seoul Gangseo-gu	Dance lessons	26	215
Incheon Namdong-gu	Day care center	19	20
Sejong-si	PC cafe	8	9
Gwangju	Golf gathering	8	9
Gwangju	Workplace / club gathering	22	23
Jeonbuk Gunsan-si	Pub gathering	22	23
Busan Sasang-gu	Religious facility	29	30
Gyeongnam Jinju-si	Group training	3	75
Chungbuk Jecheon-si	Kimchi making gathering	13	68
Chungbuk Cheongju-si	Billiard room social gathering	10	37
Gyeongbuk Gyeongsan-si	Music college	12	37
Gangwon Cheolwon-gun	Care facility for the disabled	15	63

^{*} The specific figures may differ from the daily reported statistics or figures disclosed by local municipalities due to factors such as report timing and differences in the time period considered

Weekly risk assessment indicators

		Week 45 (11.1.~11.7.)	Week 46 (11.8.~11.14.)	Week 47 (11.15.~11.21.)	Week 48 (11.22.~11.28.)	
Daile average	Local	88.7	122.4	255.6	400.1	
Daily average confirmed cases (n)	Imported	21.7	28.1	39.4	24.4	
commined cases (ii)	Total	110.4	150.6	295.0	424.6	
Cases with chain of tra under investigation (%)	Cases with chain of transmission		13.0(137/1,054)	13.0(268/2,065)	18.9 (561/2,972)	
Percentage under mar (Percent of new cases while under self-quara	confirmed	61.6	58.1	47.0	40.0	
New clusters		16	40	41 (▲7*)	17	
Reproduction number	(Rt)	1.05	1.12	1.52	1.43	
Average critical/severe (n)		51	54	70	80	
Number of deaths (n)		13	15	11	19	
Number of ICU availal	ble	137	131	113	86	

^{*} Figures subject to change upon new findings from investigation



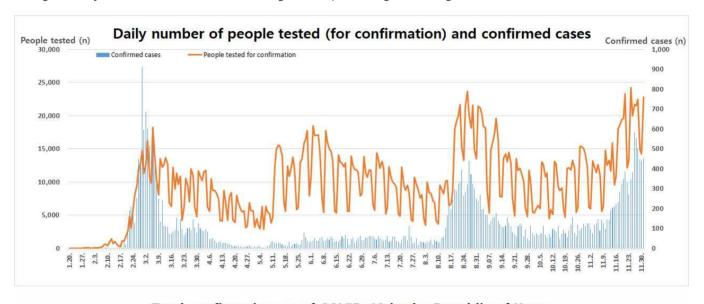
1 December 2020

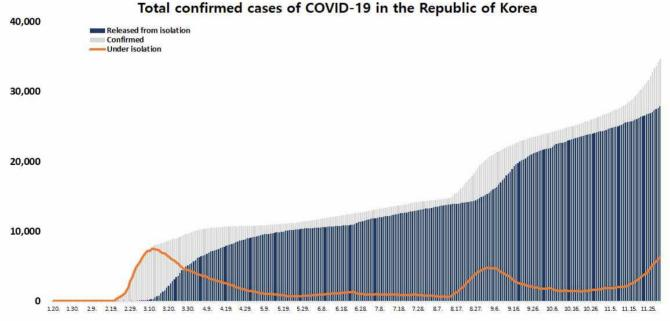
Overall case and test status as of 0:00 today (cumulative since 3 January 2020)

Period			Tested positiv	Tosting in	Tested negative			
(since 3 Jan)	Total	Confirmed	Discharged from isolation	Under isolation	Deceased		(PCR)	
As of 0:00 30 November (Mon)	3,061,172	34,201	27,625	6,050	526	63,365	2,963,606	
As of 0:00 1 December (Tue)	3,083,997	34,652	27,885	6,241	526	64,892	2,984,453	
Difference	+22,825	+451	+260	(+)191	0	+1,527	+20,847	

^{*} Based on case data reported to the KDCA

^{**} Testing in progress includes number of completed tests with negative results that are being recorded with delays ** Figures subject to correction based on findings from epidemiological investigations







1 December 2020

Regional distribution of cases as of 0:00 today (cumulative since 3 January 2020)

Davies	New	cases	Total cases	(0/)	Incidence rate*
Region	Local	Imported	lotal cases	(%)	(per 100,000)
Seoul	153	2	8,966	(25.87)	92.11
Busan	31	0	840	(2.42)	24.62
Daegu	11	0	7,243	(20.90)	297.27
Incheon	16	0	1,425	(4.11)	48.21
Gwangju	22	0	718	(2.07)	49.29
Daejeon	10	0	504	(1.45)	34.19
Ulsan	2	1	201	(0.58)	17.52
Sejong	2	0	102	(0.29)	29.80
Gyeonggi	86	10	7,373	(21.28)	55.64
Gangwon	9	0	661	(1.91)	42.91
Chungbuk	31	1	359	(1.04)	22.45
Chungnam	16	0	915	(2.64)	43.11
Jeonbuk	9	0	343	(0.99)	18.87
Jeonnam	2	0	426	(1.23)	22.85
Gyeongbuk	10	1	1,715	(4.95)	64.41
Gyeongnam	10	1	636	(1.84)	18.92
Jeju	0	1	81	(0.23)	12.08
Border Screening	0	14	2,144	(6.19)	-
Total	420	31	34,652	(100)	66.83

^{*} Total (cumulative) number of cases reported since January 2020 of region / Population of region (based on resident registration data of the Ministry of the Interior as of January 2020)

^{*} Incidence rate based on the number of confirmed cases with the address of the reporting institution



1 December 2020

Confirmed cases by gender and age group

		New cases (%)		Total cases	(%)	Incidence rate*
				Total Cases	(70)	(per 100,000)
Total		451	(100)	34,652	(100)	66.83
Sex	Male	233	(51.66)	16,557	(47.78)	64.02
Sex	Female	218	(48.34)	18,095	(52.22)	69.64
	80 or above	14	(3.10)	1,448	(4.18)	76.24
	70-79	27	(5.99)	2,649	(7.64)	73.44
	60-69	43	(9.53)	5,283	(15.25)	83.27
	50-59	94	(20.84)	6,312	(18.22)	72.83
Age	40-49	63	(13.97)	4,860	(14.03)	57.93
	30-39	67	(14.86)	4,447	(12.83)	63.12
	20-29	81	(17.96)	6,548	(18.90)	96.20
	10-19	47	(10.42)	2,097	(6.05)	42.45
	0-9	15	(3.33)	1,008	(2.91)	24.30

^{*} Total (cumulative) number of cases reported since January 2020 by sex and age / Population by sex and age (based on resident registration data of the Ministry of the Interior as of January 2020)

Deaths by gender and age group

		New deaths	(%)	Total deaths	(%)	Case fatality rate (%)
Total		0	(0.00)	526	(100)	1.52
Sex	Male	0	(0.00)	275	(52.28)	1.66
Sex	Female	0	(0.00)	251	(47.72)	1.39
	80 or above	0	(0.00)	263	(50.00)	18.16
	70-79	0	(0.00)	169	(32.13)	6.38
	60-69	0	(0.00)	64	(12.17)	1.21
	50-59	0	(0.00)	24	(4.56)	0.38
Age	40-49	0	(0.00)	4	(0.76)	0.08
	30-39	0	(0.00)	2	(0.38)	0.04
	20-29	0	(0.00)	0	(0.00)	0.00
	10-19	0	(0.00)	0	(0.00)	0.00
	0-9	0	(0.00)	0	(0.00)	0.00

^{*} Case fatality rate (CFR) = Number of deaths / Number of confirmed cases x 100



1 December 2020

AGE DISTRIBUTION OF SEVERE/CRITICAL CASES

11.18. 11.19. 11.20. 11.21. 11.22. 11.23. 11.24. 11.25. 11.26. 11.27. 11.28. 11.29. 11.30. 12.1.

Total 67 79 84 86 87 79 79 81 78 77 78 76 76 97

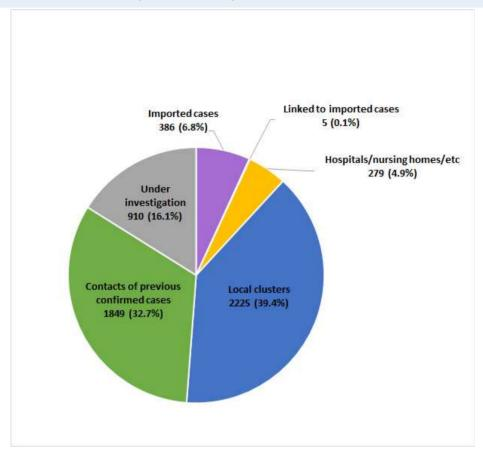
	Severe/Critical	(%)
Total	97	(100.0)
80 and above	22	(22.7)
70-79	33	(34.0)
60-69	27		27.8)
50-59	9	(9.3)
40-49	5	(5.2)
30-39	1	(1.0)
20-29	0	(0.0)
10-19	0	(0.0)
0-9	0	(0.0)

^{*} Severe/Critical: patients treated with high flow oxygen therapy, mechanical ventilator, ECMO (Extracorporeal Membrane Oxygenation), CRRT (Continuous Renal Replacement Therapy)

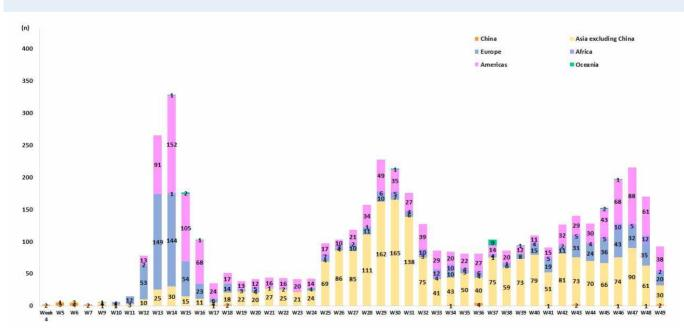
^{*} ICU treatment is decided based on the need for intensive care based on factors such as clinical condition and presence of any underlying medical condition and may differ from severe and critical case classification criteria. The number of severe/critical cases may not match the number of patients in ICU.

1 December 2020

NEW CASES (LAST 2 WEEKS) BY CHAIN OF TRANSMISSION



IMPORTED CASES





1 December 2020

REGIONAL DISTRIBUTION AND EPIDEMIOLOGICAL LINKS OF CONFIRMED CASES

		NOTAL D	is i kibe		Confirme		JOICAL	LINKS OF CO	J. 11 11(1)	
					usters	a cases				
Region	Total	Imported cases	Sub- total	Shin- cheonji cluster	Other local clusters	Imported related	Other*	Under investigation	New cases	Other major clusters
Seoul	8,966	541	4,684	8	4,597	79	2,073	1,668	155	Past large clusters: • Sarang Jeil Church (1173)
Busan	840	71	586	12	519	55	101	82	31	Aug 15 Seoul rallies (650)Nightclubs (277)
Daegu	7,243	100	5,435	4,512	916	7	949	759	11	Yongjin Woori Jeil Church (221)
Incheon	1,425	133	892	2	881	9	240	160	16	Richway (210)Guro-gu call center (170)
Gwangju	718	78	509	9	494	6	75	56	22	• Coupang fulfillment center (152)
Daejeon	504	38	282	2	279	1	121	63	10	Gwangju door-to-door sales (150)
Ulsan	201	53	105	16	85	4	25	18	3	Newly planted churches group (119)
Sejong	102	20	56	1	54	1	18	8	2	
Gyeonggi	7,373	897	3,995	29	3,898	68	1,520	961	96	
Gangwon	661	38	448	17	430	1	106	69	9	
Chung- buk	359	58	165	6	152	7	98	38	32	
Chung- nam	915	89	519	0	518	1	192	115	16	
Jeonbuk	343	57	160	1	159	0	84	42	9	
Jeonnam	426	52	288	1	285	2	54	32	2	
Gyeong- buk	1,715	87	1,266	565	701	0	215	147	11	
Gyeong- nam	636	100	443	32	408	3	47	46	11	
Jeju	81	24	19	0	18	1	26	12	1	
Ports of Entry	2,144	2,144	0	0	0	0	0	0	14	
Total * Includes	34,652 (%)	4,580 (13.2)	19,852 (57.3)	5,213 (15.0)	14,394 (41.5)	245 (0.7)	5,944 (17.2)	4,276 (12.3)	451	

^{*} Includes contacts of confirmed cases

^{**} The interim classification is based on the reporting location, which may change depending on further epidemiological investigation.