

3 December 2020

## Local transmission cases as of 0:00 today (cumulative since 3 January 2020)

	Total	City								
		Seoul	Busan	Daegu	Incheon	Gwangju	Daejeon	Ulsan	Sejong	
New	516	260	15	3	22	3	7	2	4	
Cumulative	31,080	8,877	815	7,150	1335	652	478	156	93	
	Province									
	Gyeonggi	Gangwon	Chung- buk	Chung- nam	Jeon- buk	Jeon- nam	Gyeong- buk	Gyeong- nam	Jeju	
New	137	8	9	13	7	2	10	13	1	
Cumulative	6,756	643	326	845	319	377	1,642	556	60	

Imported cases,	as of 0:00 today	(cumulative since	3 January 2020)
-----------------	------------------	-------------------	-----------------

Region/Country								Where	confirmed	Nationality	
	Total	China	Asia ex-China	Europe	America	Africa	Oceania	Point of Entry	Community	Korean	Other
New	24	0	10	4	9	1	0	13	11	8	16
Total	4622	30	2,229	840	1,367	139	18	2,163	2,460	2,514	2,109
Total	4,623	(0.6%)	(48.2%)	(18.2%)	(29.6%)	(3.0%)	(0.4%)	(46.8%)	(53.2%)	(54.4%)	(45.6%)

<sup>\*</sup> Asia excluding China: Nepal 1, Uzbekistan 1, Kyrgyzstan 1, Russia 5, Indonesia 1, UAE 1

Europe: Ukraine 1, Italy 2, Hungary 1

America: US 9 Africa: Kenya 1

### Case status, as of 0:00 today (cumulative since 3 January 2020)

	Discharged from isolation	Under isolation	Severe/critical cases	Deceased
As of 0:00 2 December (Wed)	28,065	6,572	101	526
As of 0:00 3 December (Thur)	28,352	6,822	117	529
Difference	(+)287	(+)250	(+)16	(+)3

<sup>\*</sup> Based on case data reported to the KDCA

<sup>\*\*</sup> Severe/Critical: patients treated with high flow oxygen therapy, mechanical ventilator, ECMO (Extracorporeal Membrane Oxygenation), CRRT (Continuous Renal Replacement Therapy)

<sup>\*</sup> Figures subject to correction based on findings from epidemiological investigations

3 December 2020

### Recent major local clusters as of 12:00 today

Location	Cluster	New cases	Total cases
Seoul Dongdaemun-gu	Hospital/clinic	21	22
Seoul Seongbuk-gu	College band	17	18
Seoul Gangnam-gu	Call center	5	14
Seoul Jungnang-gu	Gym facility II	11	31
Incheon Namdong-gu	Pub	16	17
Gyeonggi Bucheon-si	University hospital	13	14
Daejeon Yuseong-gu	Pub	9	18
Jeonbuk Gunsan-si	Apartment repair business	2	12
Busan Sasang-gu	Religious facility	4	36
Busan/Ulsan	Janggu lessons	6	164

<sup>\*</sup> The specific figures may differ from the daily reported statistics or figures disclosed by local municipalities due to factors such as report timing and differences in the time period considered

#### Weekly risk assessment indicators

		Week 45 (11.1.~11.7.)	Week 46 (11.8.~11.14.)	Week 47 (11.15.~11.21.)	Week 48 (11.22.~11.28.)
D-:1	Local	88.7	122.4	255.6	400.1
Daily average confirmed cases (n)	Imported	21.7	28.1	39.4	24.4
commed cases (n)	Total	110.4	150.6	295.0	424.6
Cases with chain of transmission under investigation (%)(n)		11.1(86/773)	13.0(137/1,054)	13.0(137/1,054) 13.0(268/2,065)	
Percentage under management (Percent of new cases confirmed while under self-quarantine)		61.6	58.1	47.0	40.0
New clusters		16	40	41 (▲7*)	17
Reproduction number	(Rt)	1.05	1.12	1.52	1.43
Average critical/severe patients (n)		51	54 70		80
Number of deaths (n)		13	15	11	19
Number of ICU availa	ble	137	131	113	86

**X** Figures subject to change upon new findings from investigation



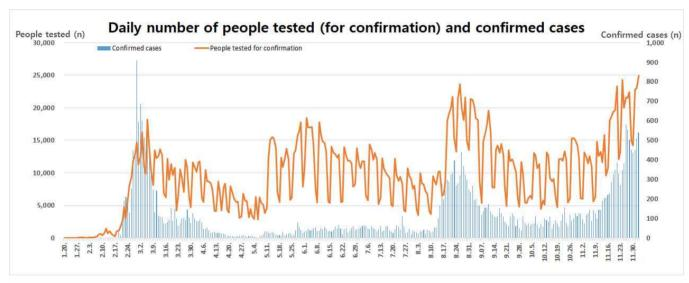
3 December 2020

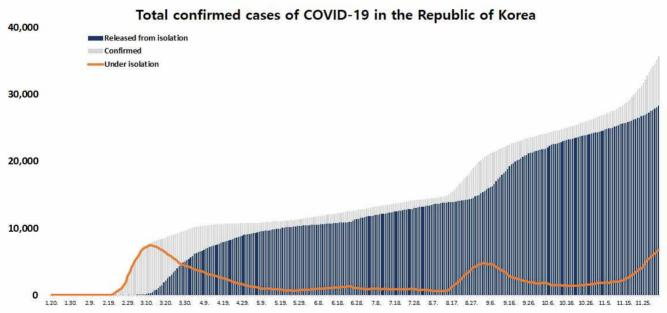
### Overall case and test status as of 0:00 today (cumulative since 3 January 2020)

Period			Tested positiv	e (PCR)		Tosting in	Tested negative	
(since 3 Jan)	Total	Confirmed	Discharged from isolation	Under isolation	Deceased		(PCR)	
As of 0:00 2 December (Wed)	3,106,970	35,163	28,065	6,572	526	65,154	3,006,653	
As of 0:00 3 December (Thur)	3,131,886	35,703	28,352	6,822	529	65,788	3,030,395	
Difference	+24,916	+540	+287	+250	+3	+634	+23,742	

<sup>\*</sup> Based on case data reported to the KDCA

<sup>\*\*</sup> Testing in progress includes number of completed tests with negative results that are being recorded with delays \*\* Figures subject to correction based on findings from epidemiological investigations







3 December 2020

## Regional distribution of cases as of 0:00 today (cumulative since 3 January 2020)

Davies	New	cases	Tatal access	(0/)	Incidence rate*
Region	Local	Imported	Total cases	(%)	(per 100,000)
Seoul	260	2	9,421	(26.39)	96.79
Busan	15	0	887	(2.48)	26.00
Daegu	3	0	7,250	(20.31)	297.56
Incheon	22	0	1,470	(4.12)	49.73
Gwangju	3	0	731	(2.05)	50.18
Daejeon	7	0	516	(1.45)	35.00
Ulsan	2	0	213	(0.60)	18.57
Sejong	4	0	113	(0.32)	33.01
Gyeonggi	137	4	7,658	(21.45)	57.79
Gangwon	8	0	681	(1.91)	44.21
Chungbuk	9	1	385	(1.08)	24.07
Chungnam	13	1	937	(2.62)	44.15
Jeonbuk	7	2	378	(1.06)	20.80
Jeonnam	2	0	429	(1.20)	23.01
Gyeongbuk	10	1	1,731	(4.85)	65.01
Gyeongnam	13	0	656	(1.84)	19.52
Jeju	1	0	84	(0.24)	12.52
Border Screening	0	13	2,163	(6.06)	-
Total	516	24	35,703	(100)	68.86

<sup>\*</sup> Total (cumulative) number of cases reported since January 2020 of region / Population of region (based on resident registration data of the Ministry of the Interior as of January 2020)

<sup>\*</sup> Incidence rate based on the number of confirmed cases with the address of the reporting institution



3 December 2020

## Confirmed cases by gender and age group

		New cases	(%)	%) Total cases		Incidence rate*
		New Cases (76)		Total Cases	(%)	(per 100,000)
Total		540	(100)	35,703	(100)	68.86
Sex	Male	273	(50.56)	17,092	(47.87)	66.09
Sex	Female	267	(49.44)	18,611	(52.13)	71.62
	80 or above	6	(1.11)	1,471	(4.12)	77.45
	70-79	27	(5.00)	2,699	(7.56)	74.82
	60-69	75	(13.89)	5,415	(15.17)	85.35
	50-59	95	(17.59)	6,506	(18.22)	75.07
Age	40-49	93	(17.22)	5,032	(14.09)	59.98
	30-39	68	(12.59)	4,604	(12.90)	65.35
	20-29	104	(19.26)	6,737	(18.87)	98.98
	10-19	41	(7.59)	2,181	(6.11)	44.15
	0-9	31	(5.74)	1,058	(2.96)	25.50

<sup>\*</sup> Total (cumulative) number of cases reported since January 2020 by sex and age / Population by sex and age (based on resident registration data of the Ministry of the Interior as of January 2020)

## Deaths by gender and age group

		New deaths	(%)	Total deaths	(%)	Case fatality rate (%)
Total		3	(100)	529	(100)	1.48
	Male	1	(33.33)	276	(52.17)	1.61
Sex	Female	2	(66.67)	253	(47.83)	1.36
	80 or above	0	(0.00)	263	(49.72)	17.88
	70-79	2	(66.67)	171	(32.33)	6.34
	60-69	0	(0.00)	64	(12.10)	1.18
	50-59	0	(0.00)	24	(4.54)	0.37
Age	40-49	1	(33.33)	5	(0.95)	0.10
	30-39	0	(0.00)	2	(0.38)	0.04
	20-29	0	(0.00)	0	(0.00)	0.00
	10-19	0	(0.00)	0	(0.00)	0.00
	0-9	0	(0.00)	0	(0.00)	0.00

<sup>\*</sup> Case fatality rate (CFR) = Number of deaths / Number of confirmed cases x 100



3 December 2020

#### AGE DISTRIBUTION OF SEVERE/CRITICAL CASES

11.20. 11.21. 11.22. 11.23. 11.24. 11.25. 11.26. 11.27. 11.28. 11.29. 11.30. 12.1. 12.2. 12.3.

**Total** 84 86 87 79 79 81 78 77 78 76 76 97 101 117

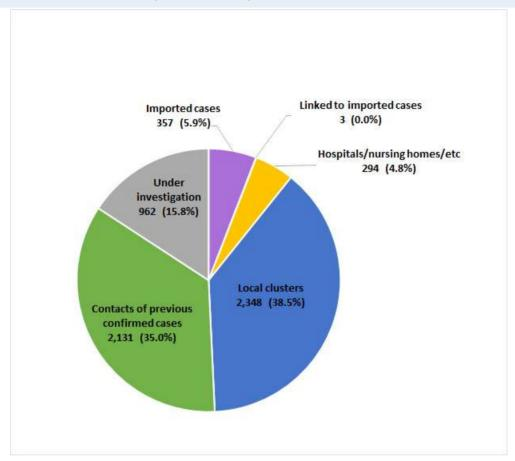
	Severe/Critical	(	%	)
Total	117	(	100.0	)
80 and above	28	(	23.9	)
70-79	41	(	35.0	)
60-69	32	(	27.4	)
50-59	10	(	8.5	)
40-49	5	(	4.3	)
30-39	1	(	0.9	)
20-29	0	(	0.0	)
10-19	0	(	0.0	)
0-9	0	(	0.0	)

<sup>\*</sup> Severe/Critical: patients treated with high flow oxygen therapy, mechanical ventilator, ECMO (Extracorporeal Membrane Oxygenation), CRRT (Continuous Renal Replacement Therapy)

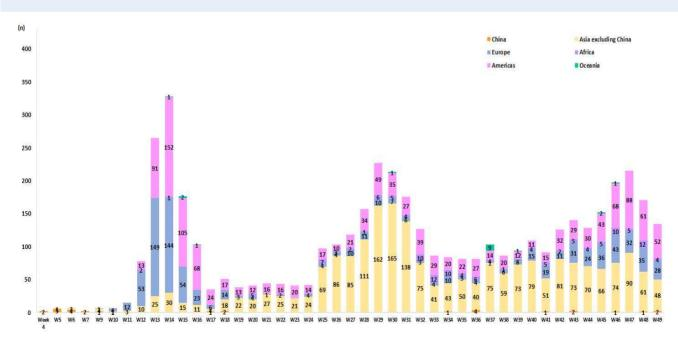
<sup>\*</sup> ICU treatment is decided based on the need for intensive care based on factors such as clinical condition and presence of any underlying medical condition and may differ from severe and critical case classification criteria. The number of severe/critical cases may not match the number of patients in ICU.

3 December 2020

#### NEW CASES (LAST 2 WEEKS) BY CHAIN OF TRANSMISSION



#### **IMPORTED CASES**





3 December 2020

#### REGIONAL DISTRIBUTION AND EPIDEMIOLOGICAL LINKS OF CONFIRMED CASES

Confirmed cases										
					usters	u cases				
Region	Total	Imported cases	Sub- total	Shin- cheonji cluster	Other	Imported related	Other*	Under investigation	New cases	Other major clusters
Seoul	9,421	544	4,846	8	4,759	79	2,323	1,708	262	Past large clusters: • Sarang Jeil Church (1173)
Busan	887	72	608	12	541	55	121	86	15	• Aug 15 Seoul rallies (650) • Nightclubs (277)
Daegu	7,250	100	5,444	4,512	925	7	945	761	3	Yongjin Woori Jeil Church (221)
Incheon	1,470	135	907	2	896	9	257	171	22	• Richway (210) • Guro-gu call center (170)
Gwangju	731	79	548	9	533	6	57	47	3	Gyeonggi SRC     Convalescent Hospital
Daejeon	516	38	301	2	298	1	113	64	7	(163) • Coupang fulfillment
Ulsan	213	57	108	16	88	4	28	20	2	center (152)  Gwangju door-to-door sales (150)  Newly planted churches group (119)
Sejong	113	20	57	1	55	1	24	12	4	
Gyeonggi	7,658	902	4,046	29	3,949	68	1,685	1,025	141	
Gangwon	681	38	470	17	452	1	105	68	8	
Chung- buk	385	59	180	6	167	7	104	42	10	
Chung- nam	937	92	521	0	520	1	204	120	14	
Jeonbuk	378	59	218	1	217	0	62	39	9	
Jeonnam	429	52	306	1	303	2	41	30	2	
Gyeong- buk	1,731	89	1,280	565	715	0	212	150	11	
Gyeong- nam	656	100	458	32	423	3	51	47	13	
Jeju	84	24	19	0	18	1	27	14	1	
Ports of Entry	2,163	2,163	0	0	0	0	0	0	13	
Total * Includes	35,703 (%)	4,623 (12.9)	20,317 (56.9)	5,213 (14.6)	14,859 (41.6)	245 (0.7)	6,359 (17.8)	4,404 (12.3)	540	

<sup>\*</sup> Includes contacts of confirmed cases

<sup>\*\*</sup> The interim classification is based on the reporting location, which may change depending on further epidemiological investigation.